# Efficacy Evaluation of Red Quinoa

### FORMOSA RUBY™ DRINK STUDY

### Principal Investigator:

Liang C-H, Chia Nan University of Pharmacy & Science. TCI Co., Ltd. EVE laboratory 2022

#### **Objective:**

The aim of this study was to evaluate the efficacy of Formosa Red Quinoa (Formosa Ruby™) drink via scientific validation.

### IRB:

The study was approved by Antai Medical Care Corporation Antai-Tian-Sheng Memorial Hospital Institutional Review Board TSMH IRB No. 17-095-A.

#### Reference:

TCI Co., Ltd. EVE laboratory 2022.

### Abstract

A total of 30 subjects were recruited in the trial. The subjects were informed to consume one bottle of drink after meals in the morning every day for 8 weeks. Skin condition of the subjects was measured on week 0, 4, and 8 of the trial. The blood samples were collected on week 0 and 8 of the trial. After 8 weeks of Red Quinoa (Formosa Ruby<sup>™</sup>) drink consumption skin moisture was significantly increased by 13.9% (p<0.001), skin brightening significantly improved/increased by 3.8% (p<0.001), texture improved, crow's feet depth significantly decreased by 21.5% (p<0.001), and skin collagen density was significantly increased by 41.9%.

During the trial, there was no skin irritation or any other discomfort reported by the subjects.

### Material and Method

A total of 30 healthy subjects aged 30-55 years old volunteered in this randomized, double-blind, placebo-controlled study. Subjects were informed to consume either a placebo drink or a 5g Red Quinoa (Formosa Ruby<sup>™</sup>) drink every day after a morning meal for 8 weeks. Skin condition of the subjects was measured at 0, 4, and 8 weeks of the trial.

Before measurements, subjects were instructed to wash and wipe their face and acclimatize for at least 30 minutes to the standardized laboratory conditions. The skin condition measures included skin moisture (Corneometer CM825, C+K, Germany), skin color - L\* value (Chroma Meter; MM-500, Minolta, Japan), skin texture (VISIA Complexion Analysis, Canfield Scientific Inc, USA), crow's feet depth (Soft Plus, Callegari 1930, Italy), and collagen density (DermaLab® Series SkinLab Combo; Cortex, Denmark), tests were performed at 0, 4, and 8 weeks (measuring position is shown in Figure 1).

Blood samples were collected on week 0 and 8 of the study to evaluate the blood antioxidant marker catalase (CAT) level before and after consuming drink.

### LifeVantage.

Distributed by LifeVantage Corporation • 3300 N Triumph Blvd, Suite 700, Lehi, UT 84043 USA 1.866.460.7241 • LifeVantage.com • ©2022 LifeVantage Corporation (NASDAQ: LFVN) • 220803.03 US EN

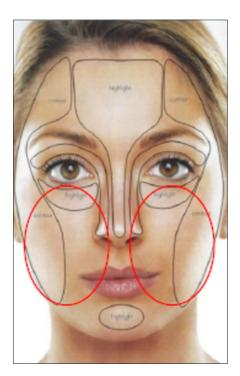
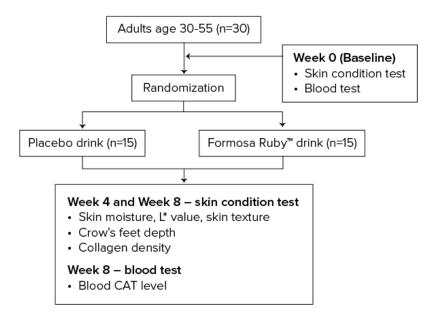


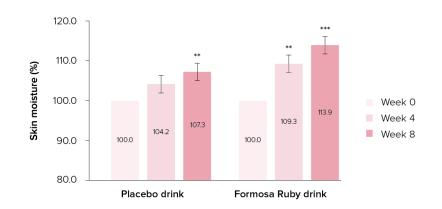
Figure 1. Skin measurement positions

### 1. Skin moisture efficacy

After consuming Red Quinoa (Formosa Ruby™) drink for 4 weeks, skin moisture was significantly increased 9.3% (\*\*, p < 0.01). After consuming Red Quinoa (Formosa Ruby™) drink for 8 weeks, skin moisture was significantly increased 13.9% (\*\*\*, p < 0.001) (Figure 2). The ratio of the subjects who had an effective improvement to the total participants was 93% on week 4 and week 8, respectively.

# Study Design and Results





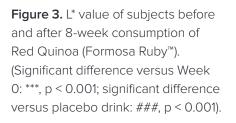
**Figure 2.** Skin moisture of subjects before and after 8 weeks of supplementation with Red Quinoa (Formosa Ruby<sup>TM</sup>). (Significant difference to week 0: \*\*p < 0.01; \*\*\* p < 0.001).

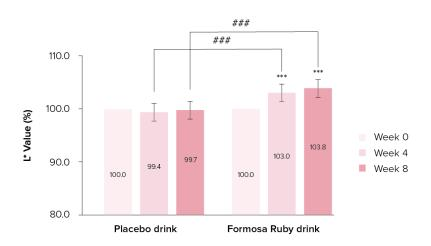
### LifeVantage.

Distributed by LifeVantage Corporation • 3300 N Triumph Blvd, Suite 700, Lehi, UT 84043 USA 1.866.460.7241 • LifeVantage.com • ©2022 LifeVantage Corporation (NASDAQ: LFVN) • 220803.03 US EN

### 2. Skin brightening efficacy

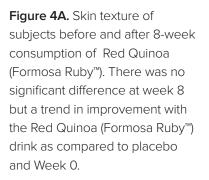
Figure 3 shows that the skin tone (L\* value-brightness) was significantly increased 3.0% (\*\*\* p < 0.001; ### p < 0.001) after consuming Red Quinoa (Formosa Ruby<sup>M</sup>) drink for 4 weeks. Skin brightness (L\* value) was significantly increased 3.8% (\*\*\* p < 0.001; ### p < 0.001) after consuming Red Quinoa (Formosa Ruby<sup>M</sup>) drink for 8 weeks. The ratio of the subjects who had an effective improvement to the total participants was 93% on week 4 and 100% on week 8, respectively. In addition, there was a significant difference between Red Quinoa (Formosa Ruby<sup>M</sup>) drink and placebo drink at 4 and 8 weeks.





### 3. Texture improvement efficacy

After consuming Red Quinoa (Formosa Ruby<sup>™</sup>) drink, skin texture was improved 8.9% at 4 weeks and 9.8% at 8 weeks (Figures 4A and B). The ratio of the subjects who had an effective improvement to the total participants was 80% on week 4 and 73% on week 8, respectively.



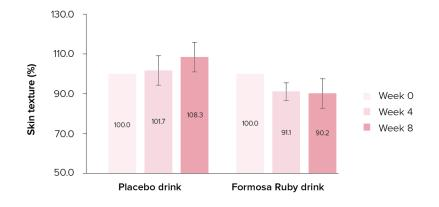
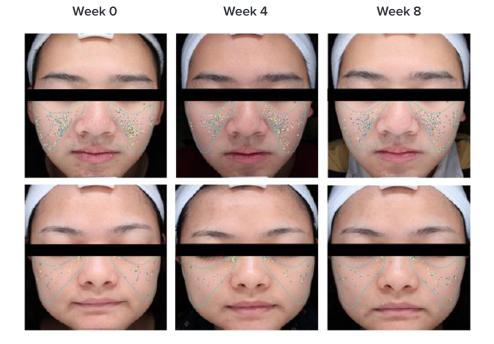


Figure 4B. Representative photograph after consuming Red Quinoa (Formosa Ruby™) drink for 8 weeks on skin texture of subjects before and after the trial.



### 4. Crow's feet elimination efficacy

Figure 5 shows that crow's feet depth was significantly decreased 18.5% (\*\*\*, p < 0.001; ###, p < 0.001) after consuming Red Quinoa (Formosa Ruby™) drink for 4 weeks. Crow's feet depth was significantly decreased 21.5% (\*\*\*, p < 0.001; ###, p < 0.001) after consuming Red Quinoa (Formosa Ruby™) drink for 8 weeks. The ratio of the subjects who had an effective improvement to the total participants was 100%.

Figure 5A. Crow's feet depth of subjects before and after 8-week consumption of Red Quinoa (Formosa Ruby™). There was a significant improvement after 4 weeks of 18.5% which increased to 21.5% after 8 weeks. (\*\*\* p < 0.001; ### p < 0.001).

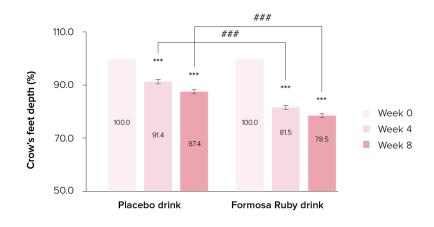


Figure 5B. Crow's feet depth of subjects before and after the trial. Representative photograph after consuming Red Quinoa (Formosa Ruby<sup>™</sup>) drink for 8 weeks. (Significant difference versus week 0: \*\*\*, p < 0.001; significant difference versus placebo drink: ###, p < 0.001).



Crow's feet depth 42.0

Week 0



Week 4

Crow's feet depth 38.6



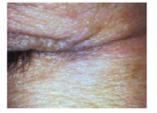
Week 8



Crow's feet depth 36.7



Crow's feet depth 38.8



Crow's feet depth 31.0



Crow's feet depth 30.8

LifeVantage.

Distributed by LifeVantage Corporation • 3300 N Triumph Blvd, Suite 700, Lehi, UT 84043 USA 1.866.460.7241 • LifeVantage.com • ©2022 LifeVantage Corporation (NASDAQ: LFVN) • 220803.03 US EN

### 5. Collagen boosting efficacy

After consuming Red Quinoa (Formosa Ruby<sup>\*\*</sup>) drink for 4 weeks, skin collagen density was significantly increased 29.9% (\*\*\*, p < 0.001; ##, p < 0.01). After consuming Red Quinoa (Formosa Ruby<sup>\*\*</sup>) drink for 8 weeks, skin collagen density was significantly increased 41.9% (\*\*\*, p < 0.001; ##, p < 0.01) (Figure 6A). The ratio of the subjects who had an effective improvement to the total participants was 100%. In the ultrasound image, the brighter the color, the higher the collagen density. Figure 6B shows that the bright spots were significantly increased after 8 weeks of consumption.

Figure 6A. Skin collagen density significantly increased 29.9% after consuming Red Quinoa (Formosa Ruby<sup>M</sup>) drink for 4 weeks, which further increased significantly to 41.9% after 8 weeks. (\*\*\*, p < 0.001; ##, p < 0.01).

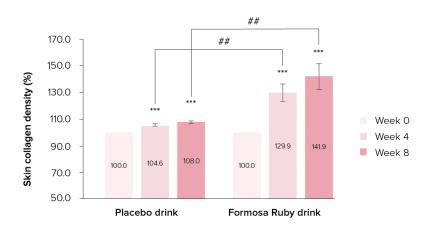
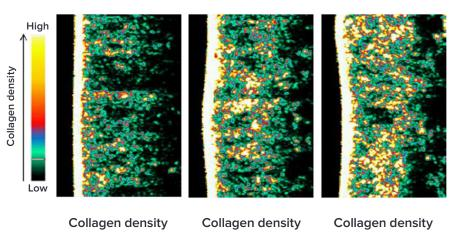


Figure 6B. Skin collagen density of subjects before and after the trial. Representative photograph after consuming the Red Quinoa (Formosa Ruby<sup>™</sup>) drink for 8 weeks. (Significant difference versus Week 0: \*\*\*, p < 0.001; significant difference versus placebo drink: ##, p < 0.01).



57.5

Week 4

30.5

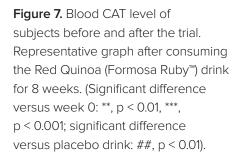
Week 0

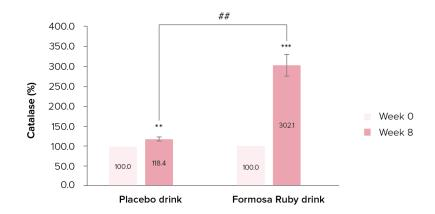
Collagen de 68.5

Week 8

### 6. Antioxidant effect

After consuming Red Quinoa (Formosa Ruby<sup>M</sup>) drink for 8 weeks, blood catalase (CAT) level was significantly increased by 202.1% (\*\*\*, p < 0.001; ##, p < 0.01) (Figure 7). The ratio of the subjects who had an effective improvement to the total participants was 93%.





### **Results Summarized**

**Table 1.** Summary of the improvement ratio after consuming the placebo drink and Red Quinoa (Formosa Ruby<sup>™</sup>) drink.

Improvement (%)	Placebo		Red Quinoa (Formosa Ruby™)	
	Week 4	Week 8	Week 4	Week 8
Skin Care Efficacy				
Skin moisture	+4.2%	+7.3%**	+9.3%**	+13.9**
L* value (brightness)	-0.6%	-0.3%	+3.0%***,###	+3.8%***,###
Skin texture (roughness)	+1.7%	+8.3%	-8.9%	-9.8%
Crow's feet depth	-8.6%***	-12.6%***	-18.5%***,###	-21.5%***,###
Collagen density	+4.6%***	+8.0%***	+29.9%***,###	+41.9%***,###
Antioxidant Efficacy				
Blood CAT levels		+18.4%**		+202.1%***.##

Significant difference versus Week 0: \*p < 0.05; \*\* p<0.01; \*\*\* p < 0.001 Significant difference versus placebo: # p < 0.05; ## p < 0.01; ### p < 0.001

## Conclusion

The study indicated the skin efficacy and anti-oxidation effect of Red Quinoa (Formosa Ruby<sup>™</sup>) drink. As a consequence, Red Quinoa (Formosa Ruby<sup>™</sup>) drink has the potential to increase skin moisture, skin brightness, improve skin texture, reduce crow's feet depth, promote collagen density, and enhance blood CAT level with antioxidant effect.

### LifeVantage.